Being Me in My World Puzzle Map - Ages 6-7

Puzzle Outcome
The whole-school Learning Charter is the Puzzle Outcome for this Puzzle.




Weekly Celebration	Piece	PSHE learning intention	Social and emotional development learning intention	Resources
Help others to feel welcome	1. Hopes and Fears for the Year	I can identify some of my hopes and fears for this year	I recognise when I feel worried and know who to ask for help	Jigsaw Charter, Jigsaw Chime, 'Calm Me' script, Number cards, Jigsaw Jo, basket/bag, monster worries resource sheet, My Jigsaw Learning, Jigsaw Journals, Jigsaw Jerrie Cat.
		I know how to use my Jigsaw Jou rn al		
Try to make our school community a better place	2. Rights and Responsibilities	I understand the rights and responsibilities for being a member of my class and school	I recognise when I feel worried and know who to ask for help	Jigsaw Charter, number cards, 'Calm Me' script, 'Calm' pictures, Jigsaw Chime, My Jigsaw Learning, Responsibility PowerPoint, Jigsaw Journal, Jigsaw Jerrie Cat.
Think about everyone's right to learn	3. Rewards and Consequences	I understand the rights and responsibilities for being a member of my class	I can help to make my class a safe and fair place	Jigsaw Charter, colour cards, Jigsaw Chime, 'Calm' pictures, 'Calm Me' script, Jigsaw Jo, Jigsaw Jo's bag of rewards, Jigsaw Song: Together as One', picture cards, My Jigsaw Learning, Jigsaw Journals, Jigsaw Jerrie Cat.
Care about other people's feelings	4. Rewards and Consequences	I can listen to other people and contribute my own ideas about rewards and consequences	l can help make my class a safe and fair place	Jigsaw Charter, Jigsaw Chime, 'Calm' pictures, 'Calm Me' script, 'What Might Happen?' PowerPoint, scenario picture cards, flipchart traffic light with red post-it learning behaviours from Piece 3, My Jigsaw Learning, Jigsaw Journals, Jigsaw Jerrie Cat.
Work well with others	5. Our Learning Charter	I understand how following the Learning Charter will help me and others learn	I can work cooperatively	Jigsaw Charter, Jigsaw Chime, 'Calm' pictures, 'Calm Me' script, Jigsaw Jo, art materials, Whole School Learning Charter or sample Jigsaw version, Jigsaw Jo's bag, Jigsaw pieces template, My Jigsaw Learning, Jigsaw Journals, Jigsaw Jerrie Cat.
Choose to follow the Learning Charter ★	6. Owning our Learning Charter	I can recognise the choices I make and understand the consequences	l am choosing to follow the Learning Charter	Jigsaw Charter, Jigsaw Chime, 'Calm' pictures, 'Calm Me' script, Learning Charter, Children's pictures from last week, A4 paper, My Jigsaw Learning, Jigsaw Journals, certificates, Jigsaw Jerrie Cat.

Celebrating Difference Puzzle Map - Ages 6-7

Puzzle Outcome

Help me fit together the six pieces of learning about Celebrating Difference to create the Hall of Fame display (Trophy of Celebration Piece 6)




Weekly Celebration	Pieces	PSHE learning intention	Social and emotional development learning intention	Resources
Accept that everyone is different	1. Boys and girls	I am starting to understand that sometimes people make assumptions about boys and girls (stereotypes)	I understand some ways in which boys and girls are similar and feel good about this	Jigsaw Chime, 'Calm Me' script, Jigsaw Jo, Jigsaw Jo's bag, Four photo cards of children, Four description cards, Shield templates, Jigsaw Journals, My Jigsaw Learning, Jigsaw Jerrie Cat.
Include others when working and playing	2.Boys and girls	I am starting to understand that sometimes people make assumptions about boys and girls (stereotypes)	I understand some ways in which boys and girls are different and accept that this is OK	Jigsaw Chime, 'Calm Me' script, Duvet covers (or pictures of), Jigsaw Jo, Difference shield templates, Jigsaw Journals, My Jigsaw Learning, Jigsaw Jerrie Cat.
Know how to help if someone is being bullied	3. Why does bullying happen?	I understand that bullying is sometimes about difference	I can tell you how someone who is bullied feels I can be kind to children who are bullied	Jigsaw Chime, 'Calm Me' script, Jigsaw Song 'There's a Place', Jigsaw Jo, Scenario picture/ description cards, Jigsaw Journals, My Jigsaw Learning, Jigsaw Jerrie Cat.
Try to solve problems	4. Standing up for myself and others	I can recognise what is right and wrong and know how to look after myself	I know when and how to stand up for myself and others I know how to get help if I am being bullied	Number cards, Jigsaw Chime, 'Calm Me' script, Jigsaw Song: 'There's a Place', Jigsaw Jo, Scenario picture/description cards, Paper person chain template, Jigsaw Journals, My Jigsaw Learning, Jigsaw Jerrie Cat.
Try to use kind words	5. Gender Diversity	I understand that it is OK to be different from other people and to be friends with them	I understand we shouldn't judge people if they are different. I know how it feels to be a friend and have a friend	Jigsaw Chime, 'Calm Me' script, PowerPoint story 'Billy, Bella and B', Jigsaw Friend, Birthday present template, Jigsaw Journals, My Jigsaw Learning, Jigsaw Jerrie Cat.
Know how to give and receive compliments	6. Celebrating difference and still being friends Assessment Opportunity Puzzle Outcome: Trophy of Celebration	I can tell you some ways I am different from my friends	I understand these differences make us all special and unique	Jigsaw Chime, 'Calm Me' script, Pair cards, Jigsaw Jo, 3D Trophy template, Puzzle 2 Attainment Descriptor Grid, Jigsaw Journals, My Jigsaw Learning, Puxzzle Certidficate, Jigsaw Jerrie Cat.

Dreams & Goals

Puzzle Map - Ages 6-7

Puzzle Outcome

Help me fit together the six pieces of learning about my dreams and goals to create Our Garden of Dreams and Goals (Pieces 4&5 Dream Birds)



Weekly Celebration	Pieces	PSHE learning intention	Social and emotional development learning intention	Resources
Stay motivated when doing something challenging	1. Goals to Success	I can choose a realistic goal and think about how to achieve it	I can tell you things I have achieved and say how that makes me feel	Treasure chest filled with marbles, beads, coins, coloured stones, Jigsaw Jo, Jigsaw Chime, 'Calm Me' script, Success pictures, Treasure chest template, Jigsaw jo's Challenge PowerPoint, Jigsaw Journals, My Jigsaw Leaming, Jigsaw Jerrie Cat.
Keep trying even when it is difficult	2. My Learning Strengths	I carry on trying (persevering) even when I find things difficult	I can tell you some of my strengths as a learner	Treasure chest filled with marbles, beads, coins, coloured stones, Jigsaw Chime, 'Calm Me' script, Jigsaw Song; 'For Me', Jigsaw Jo, Ladder template, Treasure chest boxes/simple boxes, Jigsaw Journals, My Jigsaw Learning, Jigsaw Jerrie Cat.
Work well with a partner or in a group	3. Learning with Others	I can recognise who I work well with and who it is more difficult for me to work with	I can tell you how working with other people helps me learn	Jigsaw Chime, 'Calm Me' script, Jigsaw Song: 'There's a Place', Book: 'The Owl and the Pussy Cat' by Edward Lear, Materials for the challenge: French numbers 1-20, Manderin/Chinese numbers 1-10, Macerena dance moves, Card and colouring materials, Jigsaw Journals, My Jigsaw Learning, Jigsaw Jerrie Cat.
Have a positive attitude	4. A Group Challenge Puzzle Outcome: Dream Birds	I can work well in a group	I can work with others in a group to solve problems	Soft ball, Jigsaw Chime, 'Calm Me' script, Gentle music, Garden PowerPoint slides, Jigsaw Jo, Art materials/modelling materials/ paints, My Jigsaw Leaming, Jigsaw Jerrie Cat.
Help others to achieve their goals	5. Continuing Our Group Challenge	I can tell you some ways I worked well with my group	I can tell you how I felt about working in my group	Soft ball, Jigsaw Chime, 'Calm Me' script, Gentle music, Garden PowerPoint slides, Jigsaw Jo , Art materials/ modelling materials/ paints, Treasure chest boxes, My Jigsaw Leaming, Jigsaw Jerrie Cat.
Are working hard to achieve their own dreams and goals	6. Celebrating Our Achievement Assessment Opportunity	I know how to share success with other people	I can tell you how being part of a successful group feels and I can store these feelings in my internal treasure chest	Jigsaw Chime, 'Calm Me' script, Special objects, Dream birds, Treasure chest template, Jigsaw Journals, My Jigsaw Leaming, Certificates, Jigsaw Jerrie Cat, Jigsaw Jo.

Healthy Me

Puzzle Map - Ages 6-7

Puzzle Outcome

Help me fit together the six pieces of learning about Healthy Me to create 'The Happy, Healthy Me Recipe Book' (Piece 6: Healthy Recipes)



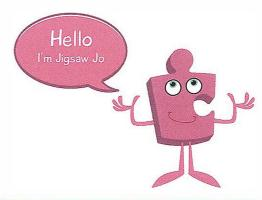
Weekly Celebration	Pieces	PSHE learning intention	Social and emotional development learning intention	Resources
Have made a healthy choice	1. Being Healthy	I know what I need to keep my body healthy	I am motivated to make healthy lifestyle choices	Jigsaw Chime, 'Calm Me' script, Jigsaw Song: 'Make a Good Decision', Help Jigsaw Jo sheet, Jigsaw Jo, Music, Jigsaw Journals, My Jigsaw Learning, Jigsaw Jerrie Cat.
Have eaten a healthy, balanced diet	2. Being Relaxed	I can show or tell you what relaxed means and I know some things that make me feel relaxed and some that make me feel stressed	I can tell you when a feeling is weak and when a feeling is strong	Jigsaw Chime, 'Calm Me' script, PowerPoint slides, PowerPoint slides - printed copies, Jigsaw Journals, My Jigsaw Learning, Jigsaw Jerrie Cat.
Have been physically active	3. Medicine Safety	I understand how medicines work in my body and how important it is to use them safely	I feel positive about caring for my body and keeping it healthy	Jigsaw Chime, 'Calm Me' script, Bag of empty medicine packets/bottles, Jigsaw Journals, My Jigsaw Learning, Jigsaw Jerrie Cat.
Have tried to keep themselves and others safe	4. Healthy Eating	I can sort foods into the correct food groups and know which foods my body needs every day to keep me healthy	I have a healthy relationship with food and know which foods I enjoy the most	Jigsaw Chime, 'Calm Me' script, Eat Well Plate - complete, Eat Well Plate - blank, Food cards, Pictures of composite foods, Jigsaw Journals, My Jigsaw Leaming, Jigsaw Jerrie Cat.
Know how to be a good friend and enjoy healthy friendships	5. Healthy Eating	I can make some healthy snacks and explain why they are good for my body	I can express how it feels to share healthy food with my friends	Jigsaw Chime, 'Calm Me' script, Jigsaw Jo, A range of healthy food choices/ snack ingredients, Basic cookery equipment, Recipe cards, Jigsaw Journals, My Jigsaw Learning, Jigsaw Jerrie Cat.
Know how to keep calm and deal with difficult situations	6. Happy, Healthy Me! Puzzle outcome: Healthy recipes Assessment Opportunity *	I can decide which foods to eat to give my body energy	I have a healthy relationship with food and I know which foods are most nutritious for my body	Jigsaw Chime, 'Calm Me' script, Happy Healthy Me Recipe templates, Optional: large pieces of paper for life-size child body outlines, Jigsaw Journals, My Jigsaw Learning, Certificates, Jigsaw Jerrie Cat.

Puzzle 5 - Relationships

Puzzle Map - Ages 6-7

Puzzle Outcome

Help me fit together the six pieces of learning about Relationships to create 'Our Relationship Fiesta' Piece 6: Relationship Flag/Bunting



Pieces	PSHE learning intention	Social and emotional development learning intention	Resources
1.Families	I can identify the different members of my family, understand my relationship with each of them and know why it is important to share and cooperate	I accept that everyone's family is different and understand that most people value their family	Jigsaw Chime, 'Calm Me' script, Families PowerPoint, Jigsaw Jo, Mixing bowl, post -it notes, wooden spoon, Happy Home recipe sheets, Jigsaw Journals, My Jigsaw Learning, Jigsaw Jerrie Cat.
2. Keeping Safe - exploring physical contact	I understand that there are lots of forms of physical contact within a family and that some of this is acceptable and some is not	I know which types of physical contact I like and don't like and can talk about this	Jigsaw Chime, 'Calm Me' script, PowerPoint of different types of contact, My Jigsaw Learning, Jigsaw Journals, My Jigsaw Learning, Jigsaw Jo, Jigsaw Jerrie Cat.
3. Friends and Conflict	I can identify some of the things that cause conflict with my friends	I can demonstrate how to use the positive problem-solving technique to resolve conflicts with my friends	Jigsaw Chime, 'Calm Me' script, PowerPoint picture of children, 'Mending Friendships' chart, printed on A3 or displayed on whiteboard, 'Mending Friendships' resource sheet, Jigsaw Journals, My Jigsaw Learning, Jigsaw Jerrie Cat, Jigsaw Jo.
4. Secrets	I understand that sometimes it is good to keep a secret and sometimes it is not good to keep a secret	I know how it feels to be asked to keep a secret I do not want to keep and know who to talk to about this	Jigsaw Chime, 'Calm Me' script, Wrapped gift box, Jigsaw Jo, Picture of 'good secret' and 'worry secret', Jigsaw Journals, My Jigsaw Learning, Jigsaw Jerrie Cat.
5. Trust and Appreciation	I recognise and appreciate people who can help me in my family, my school and my community	I understand how it feels to trust someone	Jigsaw Chime, 'Calm Me' script, Balloon, People cards, Flipchart paper, Jigsaw Journals, My Jigsaw Learning, Jigsaw Jo, Jigsaw Jerrie Cat.
6. Celebrating My Special Relationships Puzzle Outcome: Relationship Flag/Bunting	I can express my appreciation for the people in my special relationships	I am comfortable accepting appreciation from others	Jigsaw Chime, 'Calm Me' script, Jigsaw Jo, String, Coloured paper cut into triangular flag shapes, Jigsaw Journals, Certificates, My Jigsaw Learning, Jigsaw Jerrie Cat.
	1.Families 2. Keeping Safe - exploring physical contact 3. Friends and Conflict 4. Secrets 5. Trust and Appreciation 6. Celebrating My Special Relationships Puzzle Outcome: Relationship	1.Families I can identify the different members of my family, understand my relationship with each of them and know why it is important to share and cooperate I understand that there are lots of forms of physical contact within a family and that some of this is acceptable and some is not I can identify some of the things that cause conflict with my friends I can identify some of the things that cause conflict with my friends I understand that sometimes it is good to keep a secret and sometimes it is not good to keep a secret I recognise and appreciate people who can help me in my family, my school and my community I can express my appreciation for the people in my special relationships Puzzle Outcome: Relationship Flag/Bunting	1.Families I can identify the different members of my family, understand my relationship with each of them and know why it is important to share and cooperate 2. Keeping Safe - exploring physical contact I understand that there are lots of forms of physical contact within a family and that some of this is acceptable and some is not I can identify some of the things that cause conflict with my friends I can identify some of the things that cause conflict with my friends I understand that sometimes it is good to keep a secret and sometimes it is not good to keep a secret and sometimes it is not good to keep a secret I recognise and appreciate people who can help me in my family, my school and my community I can express my appreciation for the people in my special relationships Puzzle Outcome: Relationship I can identify the different members of my family in delicitionships I accept that everyone's family is different and understand that most people value their family I caccept that everyone's family is different and understand that most people value their family I know which types of physical contact I like and don't like and can talk about this I know which types of physical contact I like and don't like and can talk about this I can demonstrate how to use the positive problem-solving technique to resolve conflicts with my friends I know how it feels to be asked to keep a secret I do not want to keep and know who to talk to about this I understand how it feels to trust someone I understand how it feels to trust someone I understand how it feels to trust someone I am comfortable accepting appreciation from others

© Jigsaw PSHE Ltd

Puzzle 6 - Changing Me Puzzle Map - Ages 6-7

Puzzle Outcome

Help me fit together the six pieces of learning about Changing Me to create the Tree of Change display (Pieces 2 and 6: Leaf Mobile)



Weekly Celebration	Pieces	PSHE learning intention	Social and emotional development learning intention	Resources
Understand that everyone is unique and special	1. Life Cycles in Nature	I can recognise cycles of life in nature	I understand there are some changes that are outside my control and can recognise how I feel about this	Find your pair cards, Jigsaw Jo, Jigsaw Chime, 'Calm Me' script, PowerPoint slides of seasonal changes , PowerPoint of lifecycle images, Jigsaw Journals, My Jigsaw Learning, Jigsaw Jerrie Cat.
Can express how they feel when change happens	2. Growing from Young to Old	I can tell you about the natural process of growing from young to old and understand that this is not in my control	I can identify people I respect who are older than me	Jigsaw Chime, 'Calm Me' script, Jigsaw Jo, PowerPoint - young to old, Photos from home, Card leaf templates A4 size - one per child, Jigsaw Journals, My Jigsaw Learning, Jigsaw Jerrie Cat.
Understand and respect the changes that they see in themselves	3. The Changing Me	I can recognise how my body has changed since I was a baby and where I am on the continuum from young to old	I feel proud about becoming more independent	Jigsaw Jo, Jigsaw Chime, 'Calm Me' script, Timeline labels: Baby, Toddler, Child, Teenager, Adult, A box or bag of collected items to represent different stages of growing up (see below for details), Timeline template, Jigsaw Journals, My Jigsaw Learning, Jigsaw Jerrie Cat.
Understand and respect the changes that they see in other people	4. Boys' and Girls' Bodies	I can recognise the physical differences between boys and girls, use the correct names for parts of the body (penis, anus, testicles, vagina, vulva) and appreciate that some parts of my body are private	I can tell you what I like/don't like about being a boy/girl	Jigsaw Jo, Jigsaw Chime, 'Calm Me' script, Body parts cards (2 sets so you have duplicates of some cards), A bag or laundry-type basket containing a collection of girls' and boys' clothes including underwear and swim suits, Flip chart, Jigsaw Journals, My Jigsaw Learning, Jigsaw Jerrie Cat.
Know who to ask for help if they are worried about change	5. Assertiveness	I understand there are different types of touch and can tell you which ones I like and don't like	I am confident to say what I like and don't like and can ask for help	Jigsaw Chime, 'Calm Me' script, Jigsaw Jo, Feely bag 1 (containing e.g. pebble, sandpaper, Playdoh, fur, velvet, pine cone, plastic dinosaur toy and any other suitable objects), Feely bag 2 (containing soft material like velvet, satin or silk, a soft toy) Poem: 'What about you?', Jigsaw Journals, My Jigsaw Learning, Jigsaw Jerrie Cat.
Are looking forward to change	6. Looking Ahead Assessment Opportunity	I can identify what I am looking forward to when I move to my next class	I can start to think about changes I will make when I am in Year 3 and know how to go about this	Jigsaw Jo, Jigsaw Chime, 'Calm Me' script, Card leaf templates on A4, PowerPoint slide of leaf mobile instructions, Jigsaw Journals, My Jigsaw Learning, Certificates, Jigsaw Jerrie Cat.